

Split Systems

Heating and cooling solutions














nourishes us. Enriches us. A deep breath of clean air something we can't see can make such a difference to our health and well-being – and it's why we believe every breath should be 'perfect'.



Contents

Indoor Air Quality and Health	4
Market-leading Streamer Technology	5
Comfort Reinvented	6
Zoned Energy Rating Label	8
Product Overview	10
Zena	12
Alira X	14
Cora	16
XL Premium	18
XL	19
Floor Standing	20
Mobile Controller	22
Sensitive Choice & Trusted Brand	23
Why Choose a Daikin Specialist Dealer?	24
Product Specifications	25
Features Checklist	33


Indoor Air Quality and Health

Did you know that Australians spend around 90% of their time indoors? While we're all very aware of what affects outdoor air quality, we don't often consider what our indoor air quality is like and how it could impact the health of our family.


The air inside any home contains a range of pollutants and allergens that can contribute to poor indoor air quality, leading to potentially serious health problems for occupants.

At Daikin, we're dedicated to delivering products and technologies that not only create a comfortable living environment, but also a healthy environment. A range of our products features innovative technology that is designed to greatly reduce the presence of contaminants in the home so you can rest easy knowing your indoor air quality is at an optimum level.

Common household pollutants



Substances that can be trapped



Market-leading Streamer Technology

The secret to high performance air purification is Daikin's Streamer Technology. This innovative technology, available in Daikin Air Purifiers and select Daikin Split System models, features a high-power plasma discharge that generates high-speed electrons to decompose harmful substances. This powerful oxidative decomposition process continuously removes odours, bacteria and indoor air pollutants such as formaldehyde for superior air purification.

Compared to standard plasma discharge, the speed of oxidative decomposition is over 1000 times greater with the same electrical power!






Streamer emits high-speed electrons



The electrons collide and combine with nitrogen and oxygen in the air to form four kinds of elements with powerful oxidative decomposition capabilities.



These elements break down unwanted substances

How effective is Daikin Streamer Technology? Eliminates Pollen

More than 99.6%¹ in 2 hours

Eliminates Mould

More than 99.9%² in 24 hours

Eliminates Allergens

More than 99.61%¹ in 24 hours

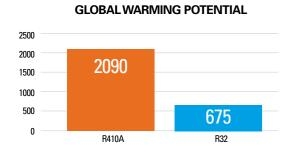
¹ Verified at Wakayama Medical University with the following test condition: Irradiated allergens with Streamer & checked decomposition of allergen proteins by either the ELISA method, electrophoresis or electron microscopy.

² Verified at Japan Food Research Laboratories using antibacterial test/mould elimination test (test number: 204041635-001).

Comfort Reinvented

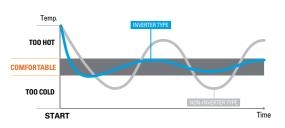
For over 90 years, Daikin has invested heavily in Research and Development to deliver more effective climate control for you and your family. Daikin technologies help make Daikin air conditioners energy efficient, powerful, reliable and easy to use.

Here are some examples of the innovative technology you can find in your Daikin split system.



R32 refrigerant

All Daikin wall mounted split systems use R32 refrigerant. With a lower global warming potential and a higher refrigeration potential than refrigerants such as R410A, R32 systems can deliver more efficient cooling and heating with less risk of harm to the environment.



Inverter technology

An inverter system works like the accelerator of a car, gently increasing or decreasing power - helping reach the desired temperature more quickly, and steadily maintain it without fluctuations. That means uninterrupted comfort and significant savings on running costs.



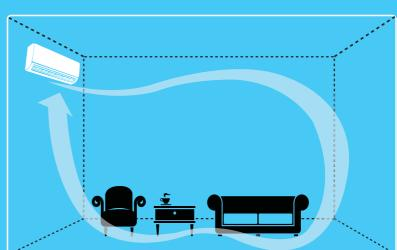
Neodymium Magnet 10x Stronger

Ferrite Magne

Reluctance DC motor

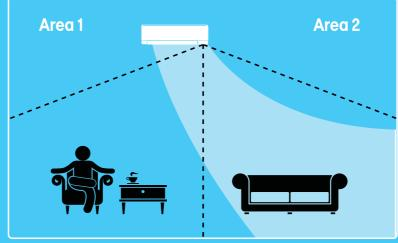
Our outdoor units incorporate Daikin's Reluctance DC motors. These motors which drive our compressors, use the magnetic torque of neodymium magnets in conjunction with reluctance torque, which can boost efficiency by up to 40% more than conventional motors.





COANDA AIRFLOW TECHNOLOGY

advanced louvre design for streaming air upwards along the ceiling and creating a circulatory air motion in the occupied space. This ensures rapid cooling of the area, even temperature distribution and improved comfort levels.



Draught free comfort operations: If occupant detected in area airflow is directed away

*Only applicable to Alira X & Cora 20-71 Class Models, and all Zena Mode

INTELLIGENT EYE SENSOR

Each indoor wall mounted model is fitted with Daikin's trademark Intelligent Eye human sensor. This sensor cleverly switches the unit into energy saving mode when the room is unoccupied. On models fitted with the more advanced 2-Area variant, the intelligent eye car also be used to provide draught free comfort.



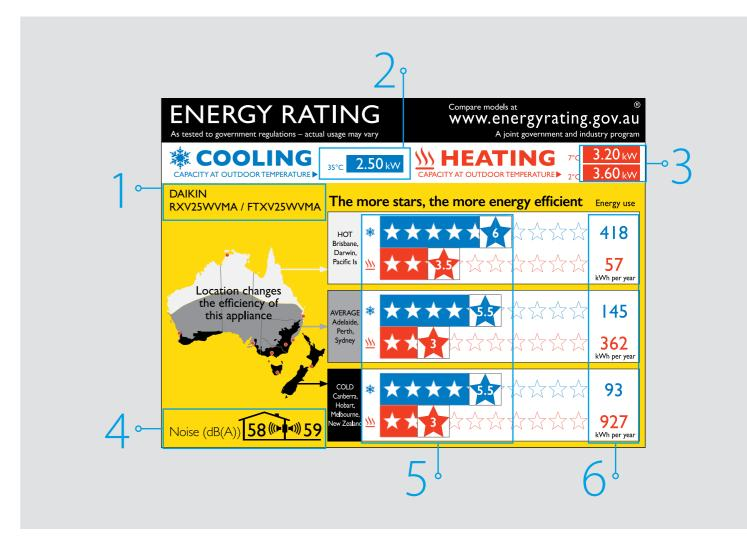
Zoned Energy Rating Label

In simple terms, the Zoned Energy Rating Label (ZERL) enables you to compare the performance of different air conditioners in a number of ways. These include capacity output, energy efficiency as well as sound levels.

To understand the energy efficiency of a product, the star rating system explains this simply with more stars signifying a more efficient product up to a maximum of ten possible stars.

With Australia's considerable geographic and climatic diversity, the same product installed in Darwin will perform differently further south in Sydney or Melbourne.

As a result, the rating system divides the continent into three distinct climate zones (hot, average, and cold), which allows you to easily identify and compare air conditioners within the climatic zone you live in. The more stars, the more efficient the air conditioner will be.



How to read the label

1. Brand & model

This is the brand and model number of the air conditioner. Use this to ensure you are looking at the right information for your desired model.

2. Cooling capacity

This is the available cooling capacity (kW) of the air conditioner when at an indoor temperature of 27°C & outdoor temperature of 35°C (T1)*.

3. Heating capacity

This is the available heating capacity (kW) of the air conditioner when at an indoor temperature of 20°C & outdoor temperature of 7°C (H1) or 2°C (H2)*.

4. Sound levels

The values indicate the sound power level^ of the indoor unit and the outdoor unit. Lower numbers reflect quieter operation.

5. Star ratings

The stars show you how efficient the air conditioner will perform in each of the three climate zones. The more stars, the more efficient.

6. Energy usage

This tells you the energy usage of the air conditioner per year for cooling & heating. The lower the kWh used, the lower the running cost (multiply by your electricity tariff for estimated running cost).

^{*}The capacity is determined under conditions T1 (cooling), H1 & H2 (heating) of AS/NZS 3823.1.1 ^Measured under conditions T1 (cooling) of AS/NZS 3823.1.1

Product Overview

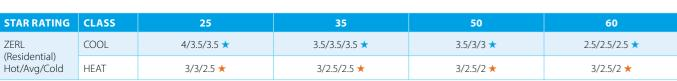
Zena

2.5kW to 6.0kW (8 models)

Stylish designer model engineered with the latest technology and built-in Wi-Fi capability. Available in White Hair Line or Black Wood finish.

Key features

- Ultra Compact Design
- Streamer Technology
- > Intelligent Eye
- › Grid Eye Sensor
- > Vertical Airflow
- > Built-in Wi-Fi



Alira X

2.2kW to 7.1kW (7 models)

Alira X is a step ahead of the rest, delivering a perfect fusion of whisper quiet comfort, industry leading energy efficiency and indoor air quality technology.

Key features

- > 2-Area Intelligent Eye (20-46 Class only)
- > Intelligent Eye (50-71 Class only)
- > Enzyme Blue Deodorising Air Purification Filter
- Streamer Technology
- Mould Proof Operation

> Built-in Wi-Fi									
STAR RATING	CLASS	20	25	35	46	50	60	71	
ZERL	COOL	6/5/5 ★	6/5.5/5.5 *	5/4.5/5 ★	4.5/4/4.5 ★	5.5/5/5 *	4.5/4.5/5 ★	4/3/3.5 ★	
(Residential) Hot/Avg/Cold	HEAT	3.5/3.5/3 ★	4/3.5/3 ★	3.5/3.5/3 ★	4/3.5/3 ★	4/3.5/3 ★	4/3/2.5 ★	3.5/3/2.5 ★	

Cora

2.0kW to 7.1kW (7 models)

Delivered in understated confidence, the Cora series comes fully featured with whisper quiet operation and without compromise on style.

Key features

- > 2-Area Intelligent Eye (20-46 Class only)
- > Intelligent Eye (50-71 Class only)
- > Enzyme Blue Deodorising Air Purification Filter
- > Coanda Airflow
- Compact Form Factor



STAR RATING	CLASS	20	25	35	46	50	60	71
ZERL	COOL	5.5/4.5/5 🛨	6/5.5/5.5 *	5/4.5/5 ★	4/3.5/4 ★	5/4.5/5 ★	4/4/4 ★	3.5/3/3 ★
(Residential) Hot/Avg/Cold	HEAT	3/3/2.5 ★	3.5/3/3 ★	3/2.5/2.5 ★	3/2.5/2.5 ★	3.5/3/2.5 ★	3.5/3/2.5 ★	3/2.5/2 ★

XL Premium

8.5kW to 9.5kW (2 models)

Powerful performance and premium features meet sophisticated design to deliver ultimate comfort for open plan living.

Key features

- > Intelligent Eye
- > Enzyme Blue Deodorising Air Purification Filter
- Streamer Technology
- > Built-in Wi-Fi
- Mould Proof Operation



STAR RATING	CLASS	85	95
ZERL (Residential)	COOL	3.5/3/3.5 ★	3.5/3/3 ★
Hot/Avg/Cold	HEAT	2.5/2/2 ★	2.5/2/1.5 ★

Note: Reverse Cycle results shown

XI

8.0kW to 9.0kW (2 models)

Combining high capacity performance with a sleek design to ensure comfort in open plan living environments.

Key features

- > Intelligent Eve
- > Enzyme Blue Deodorising Air Purification Filter
- Mould Proof Operation



STAR RATING	CLASS	80	90
ZERL	COOL	3.5/3/3.5 ★	3/3/3 ★
(Residential) Hot/Avg/Cold	HEAT	2.5/2/1.5 ★	2.5/2/1.5 ★

Floor Standing

2.5kW to 6.7kW (6 models)

Compact floor standing unit, ideal for colder climates and placement under a window sill or semi-recessed in an unused fireplace.

Key features

- > Heat Boost, Heat Plus Mode & Floor Warming Mode
- > Built-in Wi-Fi
- Streamer Technology
- > Enzyme Blue Deodorising Air Purification Filter
- Mould Proof Operation



STAR RATING	CLASS	25	35	45	50	60	71
ZERL (Decidential)	COOL	4.5/3.5/3.5 ★	4.5/3.5/3.5 ★	3.5/3/3 🛨	4.5/3.5/3.5 ★	3.5/3/3 ★	3/3/3 ★
(Residential) Hot/Avg/Cold	HEAT	3.5/3/2.5 ★	3/2.5/2.5 ★	3/2.5/2 ★	3.5/3/2.5 ★	3/2.5/2 ★	3/2.5/2 ★

R∰	Uses R32 refrigerant which has a lower 'Global Warming Potential' Factor than R410A
M	Approved by the Sensitive Choice® program from the National Asthma Council Australia
<u></u>	Optional Wi-Fi available
<u></u>	Built-in Wi-Fi
₹	Built-in Streamer Technology for air purification
ERL	Refers to 'Energy Rating Label' star rating as outlined in the GEMS 2013 Determination



Zena Designed to impress



R32 refrigerant

R32 is the next generation in refrigerants with 66% lower 'Global Warming Potential Factor' than R410A, providing less risk of harm to the environment.



Built-in WI-FI

With Wi-Fi built in as standard, conveniently control everything with Daikin's Mobile Controller App or Voice Control via your Smart Home Interface.



Vertical airflow

During heating operation, the discharge louvres stream airflow down the wall and towards the floor for improved temperature distribution and comfort.



Ultra compact design

The new Zena not only exudes elegance in design, it is packaged in a ultra compact discreet casing size of only 295mm high, 798mm wide and 185mm deep.



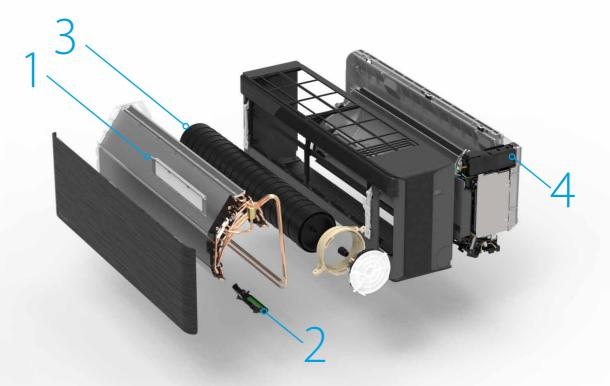
Coanda airflow

Discharge louvres are specially designed to stream air upwards along the ceiling for longer throws and delivering rapid cooling and even temperature distribution in the occupied space.



Intelligent comfort

Each model is fitted with Daikin's Intelligent Eye that automatically enables energy saving operations when the room is unoccupied for 20 minutes.





Mobile Controller Interface (Included)

Technology

1. Advanced filter

The titanium apatite deodorising air purification filter traps microscopic particles, decomposes odours and even deactivates bacteria.

2. Grid eye sensor

An additional built-in Grid Eye Sensor further monitors the floor temperature during heating and adjusts airflow direction to ensure even room temperature.

3. Saw edge fan

Our new 'Saw Edge' aerofoil blade design delivers greater volumes of air quietly whilst retaining Zena's compact form factor.

4. Streamer Technology

Discharges high speed electrons generating powerful oxidative decomposition that has been proven to eliminate more than 99.6%* of pollen in 2 hours, 99.9% of mould in 24 hours** and 99.61% of allergens in 24 hours*.



13

Energy rating

STAR RATING	CLASS	25	35	50	60
ZERL (Desidential)	COOL	4/3.5/3.5 ★	3.5/3.5/3.5 ★	3.5/3/3 ★	2.5/2.5/2.5 ★
(Residential) Hot/Avg/Cold	HEAT	3/3/2.5 ★	3/2.5/2.5 ★	3/2.5/2 ★	3/2.5/2 ★

ZERL (Residential) refers to 'Zoned Energy Rating Label' residential star rating as outlined in the GEMS 2019 Determination

Note: Please see features checklist on page 33 for full list of features

 $[\]hbox{*Verified at Wakayama Medical University with the following test condition: Irradiated allergens with Streamer \& checked}\\$ decomposition of allergen proteins by either the ELISA method, electrophoresis or electron microscopy.

^{**}Verified at Japan Food Research Laboratories using antibacterial test/mould elimination test (test number: 204041635-001).

Alira X is a step ahead of the rest, delivering a perfect fusion of whisper quiet comfort, industry leading energy efficiency and indoor air quality technology.













New R32 Alira X is a perfect blend of progressive design aesthetic, superior energy performance & indoor air quality technology.



Advanced purification

Each model is fitted with three layers of filtration, prefilter for large particulates, enzyme blue deodorising filter for odours and Daikin's Streamer Technology for powerful oxidative decomposition of pollutants.



Built-in WI-FI

With Wi-Fi built in as standard, conveniently control everything with Daikin's Mobile Controller App or Voice Control via your Smart Home Interface.



Mould-proof operation

Activates after cooling or dry operation to prevent the build up of mould and odour.*




Intelligent comfort

The 2-Area Intelligent Eye** is so clever it can now either direct airflow towards you or away from you for draught free comfort. If the room is unoccupied the unit will automatically enable energy saving operations.



Coanda airflow

Discharge louvres are specially designed to stream air upwards along the ceiling for longer throws and delivering rapid cooling and even temperature distribution in the occupied space.





Mobile Controller Interface (Included)

Daikin's Mobile Controller Smartphone Interface allows you to control your Daiki Split System from anywhere, anytime.

Technology

1. Improved ODM motor

Improved compact 14 pole DC outer diameter rotor motor encased in rubber vibration dampeners delivers higher torque more efficiently than before while ensuring whisper quiet operations.

2. Redesigned dual louvres

Large dual louvres with aerodynamic end vanes help reduce turbulence for draught free comfort with longer throw distances of up to 10m (50-71 Class).

3. Humidity sensor

Monitors humidity to accurately control supply air temperature for comfortable and effective dehumidification of your room during Program Dry Function operation.

4. Streamer Technology

Discharges high speed electrons generating powerful oxidative decomposition that has been proven to eliminate more than 99.6% of pollen in 2 hours, 99.9% of mould in 24 hours and 99.61% of allergens in 24 hours.



15

Energy rating

STAR RATING	CLASS	20	25	35	46	50	60	71
ZERL (Desidential)	COOL	6/5/5 ★	6/5.5/5.5 🖈	5/4.5/5 🖈	4.5/4/4.5 🛨	5.5/5/5 🛨	4.5/4.5/5 🖈	4/3/3.5 ★
(Residential) Hot/Avg/Cold	HEAT	3.5/3.5/3 🛨	4/3.5/3 🛨	3.5/3.5/3 🛨	4/3.5/3 🛨	4/3.5/3 🛨	4/3/2.5 ★	3.5/3/2.5 🛨

ZERL (Residential) refers to 'Zoned Energy Rating Label' residential star rating as outlined in the GEMS 2019 Determination

 $[\]hbox{^*\,Mould-proof\,operation\,function\,can\,be\,toggled\,(On/Off)\,via\,the\,wireless\,controller}\\$

^{**2-}Area Intelligent Eye only applicable to 20-46 Class Models.

Note: Please see features checklist on page 33 for full list of features.

[&]quot;Verified at Wakayama Medical University with the following test condition: Irradiated allergens with Streamer & checked decomposition of allergen proteins by either the ELISA method, electrophoresis or electron microscopy.

[&]quot;Verified at Japan Food Research Laboratories using antibacterial test/mould elimination test (test number: 204041635-001).

Delivered in understated confidence, featuring whisper quiet operation and premium comfort levels without compromising on style.









Cora Styled to perform



R32 refrigerant

R32 is the next generation in refrigerants with 66% lower 'Global Warming Potential Factor' than R410A, providing less risk of harm to the environment.



Inverter powerful operation

Push the POWERFUL button on the remote control and you'll be relieved with a cooling or heating boost for a 20 minute period, even if the unit's already operating at high capacity.



Precision control

For even greater precision and control, you can now set your room temperature in increments of 0.5°C to ensure optimal comfort conditions all year round.



Coanda airflow

Discharge louvres are specially designed to stream air upwards along the ceiling for longer throws and delivering rapid cooling and even temperature distribution in the occupied space.




Intelligent comfort

The 2-Area Intelligent Eye* is so clever it can now either direct airflow towards you or away from you for draught free comfort. If the room is unoccupied the unit will automatically enable energy saving operations.



Air purification

Each model is fitted with an enzyme blue deodorising air purification filter that traps microscopic particles, decomposes odours and even deactivates bacteria.





Mobile Controller Interface (Optional)

17

Daikin's Mobile Controller Smartphone Interface allows you to control your Daikin Split System from anywhere, anytime.

Technology

1. Redesigned heat exchanger

Slit type fin design with Ø5mm piping increases heat exchange area for improved capacity output and energy performance.

2. 2-Area Intelligent Eye

Gives you the option to direct airflow either towards or away from you for draught free comfort. If no occupation is detected, the air conditioner operates in energy saving mode.

3. Cross flow fan

Large diameter rotor with aerofoil blade design delivers larger volumes of air more quietly than ever before.

4. New ODM motor

Compact 10 pole DC outer diameter rotor motor delivers higher torque more efficiently.

Energy rating

STAR RATING	CLASS	20	25	35	46	50	60	71
ZERL (Desidential)	COOL	5.5/4.5/5 ★	6/5.5/5.5 ★	5/4.5/5 ★	4/3.5/4 🛨	5/4.5/5 ★	4/4/4 ★	3.5/3/3 🛨
(Residential) Hot/Avg/Cold	HEAT	3/3/2.5 ★	3.5/3/3 🛨	3/2.5/2.5 ★	3/2.5/2.5 ★	3.5/3/2.5 ★	3.5/3/2.5 🛨	3/2.5/2 ★

ZERL (Residential) refers to 'Zoned Energy Rating Label' residential star rating as outlined in the GEMS 2019 Determination

*2-Area Intelligent Eye only applicable to 20-46 Class Models.

Note: Please see features checklist on page 33 for full list of features.





XL Premium

The ultimate choice for open plan living



Advanced purification

Each model is fitted with 3 layers of filtration, including a pre-filter, enzyme blue deodorising filter and Streamer Technology to catch and decompose odours and bacteria.



Streamer Technology

Daikin's signature Streamer Technology eliminates more than 99.6%¹ of pollen in 2 hours, 99.9%² of mould in 24 hours and 99.61%¹ of allergens in 24 hours.



Aerodynamic end vane louvres

Redesigned main discharge louvres with aerodynamic end vanes reduces turbulence for better draught-free comfort.



Intelligent comfort

Each model is fitted with Daikin's Intelligent Eye that automatically enables energy saving operations when the room is unoccupied for 20 minutes.



Built-in WI-FI

With Wi-Fi built in as standard, conveniently control everything with Daikin's Mobile Controller App or Voice Control via your Smart Home Interface.



Mould-proof operation

Activates after cooling or dry operation to prevent the build up of mould and odour.⁴

Energy rating

STAR RATING	CLASS	85	95
ZERL	COOL	3.5/3/3.5 ★	3.5/3/3 ★
(Residential) Hot/Avg/Cold	HEAT	2.5/2/2 ★	2.5/2/1.5 ★

¹Verified at Wakayama Medical University with the following test condition: Irradiated allergens with Streamer & checked decomposition of allergen proteins by either the ELISA method, electrophoresis or electron microscopy. ²Verified at Japan Food Research Laboratories using antibacterial test/mould elimination test (test number: 204041635-001). ³2-Area Intelligent Eye only applicable to 20-46 Class Models. ⁴Mould-proof operation function can be toggled (On/Off) via the wireless controller

Note: XL Premium & XL have different appearances, please see features checklist on page 33 for full list of features

XI

Designed for comfort in large spaces



Air purification

Each model is fitted with an enzyme blue deodorising air purification filter that traps microscopic particles, decomposes odours and even deactivates bacteria.



Aerodynamic end vane louvres

Redesigned main discharge louvres with aerodynamic end vanes reduces turbulence and for better draught free comfort.



Mould-proof operation

Activates after cooling or dry operation to prevent the build up of mould and odour¹.



Intelligent comfort

Each model is fitted with Daikin's Intelligent Eye that automatically enables energy saving operations when the room is unoccupied for 20 minutes.



Comfort mode

Airflow direction is optimised such that airflow is streamed upwards during cooling to prevent cold airflow being blown onto the body and downward during heating to drive warm air towards the floor of the room.

Energy rating


STAR RATING	CLASS	80	90
ZERL (Desidential)	COOL	3.5/3/3.5 ★	3/3/3 ★
(Residential) Hot/Avg/Cold	HEAT	2.5/2/1.5 🛨	2.5/2/1.5 ★

¹Mould-proof operation can be toggled (On/Off) Via the wireless controller

Optional Wi-Fi Adaptor BRP084C44 required for connection to Mobile Controlled

ZERL (Residential) refers to 'Zoned Energy Rating Label' residential star rating as outlined in the GEMS 2019 Determination

Compact floor standing unit with a wide selection of capacities, ideal for placement under a window sill or semi-recessed into an unused fireplace.









Ultimate Heating

New Heat Plus and Heat Boost modes bring indoor heating to the next level, prioritising indoor comfort during cold nights.



Hot start

Prior to heating, the indoor unit warms to a pre-set temperature before the fan switches on, ensuring only warm air is discharged and eliminating cold draughts.



Advanced purification

Each model is fitted with three layers of filtration, prefilter for large particulates, enzyme blue deodorising filter for odours and Daikin's Streamer Technology for powerful oxidative decomposition of pollutants.



Floor Warming

Optimises heat flow from the bottom louvre to quickly heat the floor area around the unit with convection air flow for greater floor coverage.

NEW R32 SERIES!



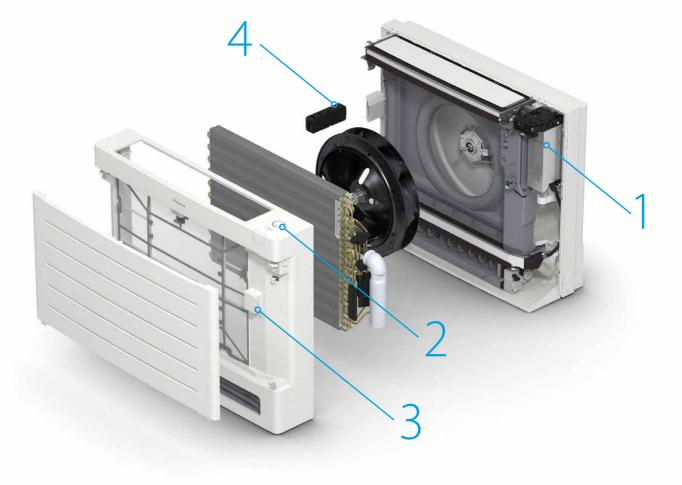
Built-in WI-FI

With Wi-Fi built in as standard, conveniently control everything with Daikin's Mobile Controller App or Voice Control via your Smart Home Interface.



Mould-proof operation

Activates after cooling or dry operation to prevent the build up of mould and odour.*



Technology

1. Heat Boost Technology

Improved logic enables a boosted compressor state to help reach a comfortable indoor temperature quicker than a conventional heater.

2. Daikin Eye

Daikin signature eye technology enables easy, at a glance updates on unit operation mode.

3. Humidity sensor

Monitors humidity to accurately control supply air temperature for comfortable and effective dehumidification of your room during Program Dry Function operation.

4. Streamer Technology

Discharges high speed electrons generating powerful oxidative decomposition that has been proven to eliminate more than 99.6% of pollen in 2 hours, 99.9% of mould in 24 hours and 99.61% of allergens in 24 hours.



Energy rating

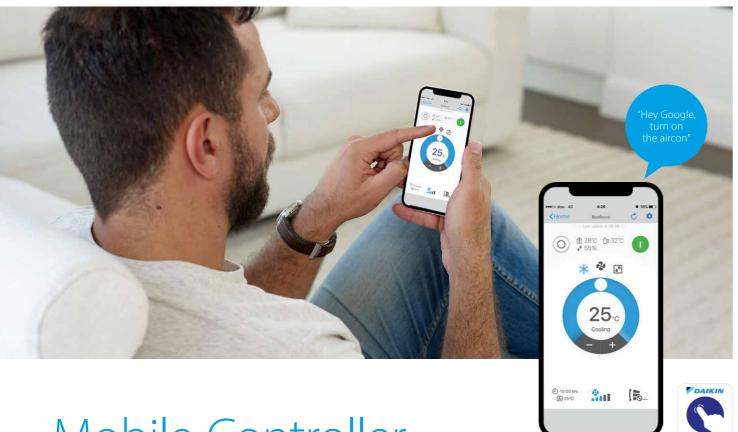
STAR RATING	CLASS	25	35	45	50	60	71
ZERL (Desidential)	COOL	4.5/3.5/3.5 ★	4.5/3.5/3.5 ★	3.5/3/3 🛨	4.5/3.5/3.5 🛨	3.5/3/3 🛨	3/3/3 ★
(Residential) Hot/Avg/Cold	HEAT	3.5/3/2.5 ★	3/2.5/2.5 ★	3/2.5/2 ★	3.5/3/2.5 ★	3/2.5/2 ★	3/2.5/2 ★

ZERL (Residential) refers to 'Zoned Energy Rating Label' residential star rating as outlined in the GEMS 2019 Determination

[&]quot;Verified at Wakayama Medical University with the following test condition: Irradiated allergens with Streamer & checked decomposition of allergen proteins by either the ELISA method, electrophoresis or electron microscopy.

[&]quot;Verified at Japan Food Research Laboratories using antibacterial test/mould elimination test (test number: 204041635-001).

^{*} Mould-proof operation function can be toggled (On/Off) via the wireless controller **Note:** Please see features checklist on page 33 for full list of features



Mobile Controller

Wi-Fi control for your Daikin wall mounted split

Mobile Controller puts your air conditioner's frequently used functions at your fingertips with an easy to use app.

In conjunction with Daikin's BRP072C42/ BRP084C44 wireless LAN adaptor*, the easy to use Mobile Controller app lets you use your smartphone or tablet^ to operate your Daikin wall mounted air conditioning unit via Wi-Fi or the internet.

Three ways to connect

1. Direct connection

For locations without a Wi-Fi network, the app can wirelessly connect directly to the a wireless LAN adaptor equipped air conditioner, when in range.

2. Wi-Fi connection

A LAN equipped air conditioner can easily be joined to a local Wi-Fi network. Once connected, the system can be controlled from any networked Android or iOS device.

3. Internet connection

Monitor and control your system from virtually anywhere, adjusting temperature and setting for a comfortable environment ready for

when you arrive home. With no subscription costs from Daikin, all you need is a permanent internet connection for your Wi-Fi network, and an internet connection for your phone or tablet.

The Daikin Mobile Controller app is available for download, free from the Apple App Store or Google Play.







FUNCTION	ZENA	ALIRA X	CORA	XL PREMIUM	XL	FLOOR STANDING
Start/stop operation	✓	✓	✓	✓	✓	✓
Set operation mode:	✓	✓	✓	✓	✓	✓
Auto/Cool/Heat/Fan/Dry	✓	✓	✓	✓	✓	✓
Set temperature operation	✓	✓	✓	✓	✓	✓
Set fan speed	✓	✓	✓	✓	✓	✓
Set airflow direction	✓	✓	✓	✓	✓	✓
Show room temperature	✓	✓	✓	✓	✓	✓
Group control	✓	✓	✓	✓	✓	✓
Error notification	✓	✓	✓	✓	✓	✓
Set weekly schedule: - Start/stop operation - Select operation mode - Set temperature Maximum 6 actions per day	√	√	✓	~	✓	√
Vacation mode	✓	✓	✓	✓	✓	✓

*BRP072C42 includes Modbus protocol, Remote Control PCB (BRP067A42 or BRP980B42) also required for some models, see features checklist on page 33 for details ^Portrait orientation only

The Sensitive Choice for your home

Daikin cares for your air

Trusted Brand







Zena – Reverse Cycle



Why Choose a Daikin Specialist Dealer?

Like us, our Dealers are specialists. They know the ups and downs, ins and outs of air conditioning. So their expertise ensures you get the right advice for your needs.

Daikin Specialist Dealers provide custom designed solutions for your home through an in-home quotation. Dealers will not only supply and install the best possible air conditioning solution but will also provide ongoing maintenance to ensure peak efficient performance over the life of the system.

To take the stress out of air conditioning your home, speak to a Daikin Specialist Dealer. With over 450 Specialist Dealers across Australia, our specialists are ready to help you fit the right air conditioning solution for your home.

All appointed Daikin Specialist Dealers are independently owned and operated businesses.



WHITE HAIR LINE







25

INDOOR UNIT		FTXJ25TVMAW	FTXJ35TVMAW	FTXJ50TVMAW	FTXJ60TVMAW	FTXJ25TVMAK	FTXJ35TVMAK	FTXJ50TVMAK	FTXJ60TVMAK	
OUTDOOR UNIT		RXJ25TVMA	RXJ35TVMA	RXJ50TVMA	RXJ60TVMA	RXJ25TVMA	RXJ35TVMA	RXJ50TVMA	RXJ60TVMA	
Data d Canasity	Cool (kW)	2.5	3.5	5.0	6.0	2.5	3.5	5.0	6.0	
Rated Capacity	Heat (kW)	3.2	3.7	6.0	7.2	3.2	3.7	6.0	7.2	
Cara dita Dana	Cool (kW)	0.9-3.7	0.9-4.2	1.1-5.6	1.1-6.5	0.9-3.7	0.9-4.2	1.1-5.6	1.1-6.5	
Capacity Range	Heat (kW)	0.9-5.0	0.9-5.2	1.0-7.9	1.0-8.2	0.9-5.0	0.9-5.2	1.0-7.9	1.0-8.2	
1 1 A: 0 D: (II)	Cool (I/s)	177	190	218	243	177	190	218	243	
Indoor Airflow Rate (H)	Heat (I/s)	203	212	238	273	203	212	238	273	
Indoor Fan Speeds					5 steps, quiet	t and automatic				
Star Rating (Hot/Avg/Cold)	Cool	4/3.5/3.5	3.5/3.5/3.5	3.5/3/3	2.5/2.5/2.5	4/3.5/3.5	3.5/3.5/3.5	3.5/3/3	2.5/2.5/2.5	
ZERL (Residential)	Heat	3/3/2.5	3/2.5/2.5	3/2.5/2	3/2.5/2	3/3/2.5	3/2.5/2.5	3/2.5/2	3/2.5/2	
Front Panel Colour			White H	lair Line			Black	Wood		
Power Supply					1 phase, 220)-240V, 50Hz				
D 1 . (D . D	Cool (kW)	0.49	0.81	1.32	1.83	0.49	0.81	1.32	1.83	
Power Input (Rated)	Heat (kW)	0.66	0.81	1.49	1.88	0.66	0.81	1.49	1.88	
E.E.R/C.O.P	Cool/Heat	5.10/4.85	4.32/4.57	3.79/4.03	3.28/3.83	5.10/4.85	4.32/4.57	3.79/4.03	3.28/3.83	
TCSPF (Residential)	Hot/Avg/Cold	5.91/5.43/5.47	5.50/5.13/5.27	5.07/4.73/4.90	4.43/4.17/4.34	5.91/5.43/5.47	5.50/5.13/5.27	5.07/4.73/4.90	4.43/4.17/4.34	
HSPF (Residential)	Hot/Avg/Cold	4.93/4.70/4.40	4.62/4.41/4.07	4.67/4.29/3.95	4.53/4.14/3.78	4.93/4.70/4.40	4.62/4.41/4.07	4.67/4.29/3.95	4.53/4.14/3.78	
A.E.E.R/A.C.O.P	Cool/Heat	5.03/4.80	4.29/4.53	3.76/4.00	3.26/3.81	5.03/4.80	4.29/4.53	3.76/4.00	3.26/3.81	
D:	Indoor (mm)	295x798x185 295x798x185								
Dimensions (HxWxD)	Outdoor (mm)	550x675x284		695x930x350		550x67	75x284	695x93	30x350	
\A/ : .	Indoor (kg)	11	11	11	11	11	11	11	11	
Weight	Outdoor (kg)	30	30	54	54	30	30	54	54	
Compressor Type				F	lermetically Se	aled Swing Typ	e			
Refrigerant Type					R:	32				
Max Pipe Length	(m)	20	20	30	30	20	20	30	30	
Max Level Difference	(m)	15	15	20	20	15	15	20	20	
D: C:	Liquid (mm)	6.4	6.4	6.4	6.4	6.4	6.4	6.4	6.4	
Pipe Sizes	Gas (mm)	9.5	9.5	12.7	12.7	9.5	9.5	12.7	12.7	
Outdoor Operating	Cool (°CDB)				-10 t	o 46				
Range	Heat (°CWB)				-15 t	:o 18				
Indoor Sound Level	Cool (dBA)	40/19	42/20	45/32	48/33	40/19	42/20	45/32	48/33	
(H/SL)	Heat (dBA)	41/19	42/20	45/32	48/33	41/19	42/20	45/32	48/33	
Outdoor Sound Level	Cool (dBA)	47/43	49/44	47/44	49/45	47/43	49/44	47/44	49/45	
(H/SL)	Heat (dBA)	48/44	49/45	48/45	52/45	48/44	49/45	48/45	52/45	
Outdoor EPA Sound	Cool (dBA)	59	61	59	61	59	61	59	61	
Power Level (H)	Heat (dBA)	60	61	60	64	60	61	60	64	



 24

Alira X – Reverse Cycle

Alira X – Cooling Only







INDOOR UNIT		FTXM20YVMA	FTXM25YVMA	FTXM35YVMA	FTXM46WVMA	FTXM50WVMA	FTXM60WVMA	FTXM71WVMA
OUTDOOR UNIT		RXM20YVMA	RXM25YVMA	RXM35YVMA	RXM46WVMA	RXM50WVMA	RXM60WVMA	RXM71WVMA
	Cool (kW)	2.2	2.5	3.5	4.6	5.0	6.0	7.1
Rated Capacity	Heat (kW)	2.7	3.2	3.7	4.7	6.0	7.2	8.0
C 11 D	Cool (kW)	1.0-2.8	1.0-3.7	1.0-4.2	0.9-5.5	1.1-6.7	1.1-7.5	2.0-8.9
Capacity Range	Heat (kW)	1.0-4.4	1.0-5.4	1.0-5.5	1.0-6.7	1.0-8.0	1.0-9.8	2.0-10.8
	Cool (I/s)	203	215	225	253	342	395	410
Indoor Airflow Rate (H)	Heat (I/s)	198	198 213 225 250		250	342	395	410
Indoor Fan Speeds				5 step	s, quiet and auto	matic		
Star Rating (Hot/Avg/	Cool	6/5/5	6/5.5/5.5	5/4.5/5	4.5/4/4.5	5.5/5/5	4.5/4.5/5	4/3/3.5
Cold) ZERL (Residential)	Heat	3.5/3.5/3	4/3.5/3	3.5/3.5/3	4/3.5/3	4/3.5/3	4/3/2.5	3.5/3/2.5
Front Panel Colour					White			
Power Supply				1 p	hase, 220-240V, 5	0Hz		
D (D - t 1)	Cool (kW)	0.42	0.47	0.80	1.17	1.13	1.48	2.00
Power Input (Rated)	Heat (kW)	0.50	0.64	0.76	1.04	1.23	1.61	1.96
E.E.R/C.O.P	Cool/Heat	5.29/5.40	5.38/5.00	4.38/4.89	3.95/4.52	4.42/4.88	4.05/4.47	3.55/4.08
TCSPF (Residential)	Hot/Avg/Cold	7.80/6.85/6.99	7.99/7.13/7.28	6.96/6.48/6.77	6.09/5.71/6.06	7.00/6.56/6.99	6.49/6.11/6.55	5.50/4.87/5.07
HSPF (Residential)	Hot/Avg/Cold	5.34/5.13/4.76	5.50/5.12/4.71	5.44/5.02/4.50	5.61/5.03/4.52	5.84/5.25/4.60	5.50/4.90/4.26	5.10/4.54/4.00
A.E.E.R/A.C.O.P	Cool/Heat	5.20/5.33	5.30/4.95	4.34/4.84	3.94/4.50	4.41/4.86	4.04/4.46	3.49/4.02
Disconsions (Llv/M/vD)	Indoor (mm)		299x838x275		299x920x275		299x1100x275	
Dimensions (HxWxD)	Outdoor (mm)		550x675x284			695x93	30x350	
Woight	Indoor (kg)	12	12	12	13	15	15	15
Weight	Outdoor (kg)	28	30	30	51	54	54	60
Compressor Type				Hermet	ically Sealed Swi	ng Type		
Refrigerant Type					R32			
Max Pipe Length	(m)	20	20	20	30	30	30	30
Max Level Difference	(m)	15	15	15	20	20	20	20
Pipe Sizes	Liquid (mm)	6.4	6.4	6.4	6.4	6.4	6.4	6.4
ripe sizes	Gas (mm)	9.5	9.5	9.5	12.7	12.7	12.7	15.9
Outdoor Operating	Cool (°CDB)				-10 to 46			
Range	Heat (°CWB)				-15 to 18			
Indoor Sound Level	Cool (dBA)	39/19	41/19	42/19	43/26	45/28	48/29	49/30
(H/SL)	Heat (dBA)	39/20	40/20	42/20	43/26	45/28	48/29	49/30
Outdoor Sound Level	Cool (dBA)	46/43	47/43	49/44	47/44	47/44	49/45	53/49
(H/SL)	Heat (dBA)	47/44	48/44	49/45	48/45	48/45	52/45	54/49
Outdoor EPA Sound	Cool (dBA)	58	59	61	59	59	61	65
Power Level (H)	Heat (dBA)	59	60	61	60	60	64	66







INDOOR UNIT		FTKM20YVMA	FTKM25YVMA	FTKM35YVMA	FTKM46WVMA	FTKM50WVMA	FTKM60WVMA	FTKM71WVMA	
OUTDOOR UNIT		RKM20YVMA	RKM25YVMA	RKM35YVMA	RKM46WVMA	RKM50WVMA	RKM60WVMA	RKM71WVMA	
Rated Capacity	Cool (kW)	2.2	2.5	3.5	4.6	5.0	6.0	7.1	
Capacity Range	Cool (kW)	1.0-2.8	1.0-3.7	1.0-4.2	0.9-5.5	1.1-6.7	1.1-7.5	2.0-8.9	
Indoor Airflow Rate (H)	Cool (I/s)	203	215	225	253	342	395	410	
Indoor Fan Speeds				5 step	s, quiet and auto	matic			
Star Rating (Hot/Avg/ Cold) ZERL (Residential)	Cool	6/5/5	6/5/5 6/5.5/5.5 5/4.5/5		4.5/4/4.5	5.5/5/5	4.5/4.5/5	4/3/3.5	
Front Panel Colour			White						
Power Supply				1 p	hase, 220-240V, 5	0Hz			
Power Input (Rated)	Cool (kW)	0.42	0.47	0.80	1.17	1.13	1.48	2.00	
E.E.R	Cool	5.29	5.38	4.38	3.95	4.42	4.05	3.55	
TCSPF (Residential)	Hot/Avg/Cold	7.80/6.85/6.99	7.99/7.13/7.28	6.96/6.48/6.77	6.09/5.71/6.06	7.00/6.56/6.99	6.49/6.11/6.55	5.50/4.87/5.07	
A.E.E.R	Cool	5.20	5.30	4.34	3.94	4.41	4.04	3.49	
Disconsions (LLAMAD)	Indoor (mm)		299x838x275		299x920x275		299x1100x275		
Dimensions (HxWxD)	Outdoor (mm)	550x675x284				695x93	30x350		
\\/a:ab*	Indoor (kg)	12	12	12	13	15	15	15	
Weight	Outdoor (kg)	28	30	30	51	54	54	60	
Compressor Type				Hermet	ically Sealed Swi	ng Type			
Refrigerant Type					R32				
Max Pipe Length	(m)	20	20	20	30	30	30	30	
Max Level Difference	(m)	15	15	15	20	20	20	20	
Din a Cimaa	Liquid (mm)	6.4	6.4	6.4	6.4	6.4	6.4	6.4	
Pipe Sizes	Gas (mm)	9.5	9.5	9.5	12.7	12.7	12.7	15.9	
Outdoor Operating Range	Cool (°CDB)				-10 to 46				
Indoor Sound Level (H/SL)	Cool (dBA)	39/19	41/19	42/19	43/26	45/28	48/29	49/30	
Outdoor Sound Level (H/SL)	Cool (dBA)	46/43	47/43	49/44	47/44	47/44	49/45	53/49	
Outdoor EPA Sound Power Level (H)	Cool (dBA)	58	59	61	59	59	61	65	

Cora – Reverse Cycle









INDOOR UNIT		FTXV20WVMA	FTXV25WVMA	FTXV35WVMA	FTXV46WVMA	FTXV50WVMA	FTXV60WVMA	FTXV71WVMA	
OUTDOOR UNIT		RXV20WVMA	RXV25WVMA	RXV35WVMA	RXV46WVMA	RXV50WVMA	RXV60WVMA	RXV71WVMA	
D . 16 "	Cool (kW)	2.0	2.5	3.5	4.6	5.0	6.0	7.1	
Rated Capacity	Heat (kW)	2.7	3.2	3.7	4.7	6.0	7.2	8.0	
Cara aita Danas	Cool (kW)	0.9-2.8	0.9-3.7	0.9-4.2	0.9-5.5	1.1-6.7	1.1-7.5	2.0-8.9	
Capacity Range	Heat (kW)	0.9-4.4	0.9-5.4	0.9-5.5	1.0-6.7	1.0-8.0	1.0-9.8	2.0-10.8	
In along Airflow Dato (II)	Cool (I/s)	152	173	175	203	267	310	310	
Indoor Airflow Rate (H)	Heat (I/s)	157	168	183	202	287	333	328	
Indoor Fan Speeds				5 step	s, quiet and auto	matic			
Star Rating (Hot/Avg/	Cool	5.5/4.5/5	6/5.5/5.5	5/4.5/5	4/3.5/4	5/4.5/5	4/4/4	3.5/3/3	
Cold) ZERL (Residential)	Heat	3/3/2.5	3.5/3/3	3/2.5/2.5	3/2.5/2.5	3.5/3/2.5	3.5/3/2.5	3/2.5/2	
Front Panel Colour			White						
Power Supply				1 p	hase, 220-240V, 5	0Hz			
Power Input (Rated)	Cool (kW)	0.40	0.49	0.81	1.20	1.14	1.52	1.93	
Power input (Rated)	Heat (kW)	0.53	0.64	0.77	1.11	1.30	1.63	1.88	
E.E.R/C.O.P	Cool/Heat	5.00/5.09	5.10/5.00	4.32/4.81	3.83/4.23	4.39/4.62	3.95/4.42	3.68/4.26	
TCSPF (Residential)	Hot/Avg/Cold	7.03/6.34/6.51	7.77/7.07/7.30	6.68/6.32/6.58	5.69/5.32/5.61	6.90/6.41/6.81	5.92/5.60/5.95	5.37/4.78/4.94	
HSPF (Residential)	Hot/Avg/Cold	4.65/4.57/4.34	5.10/4.86/4.53	4.63/4.47/4.13	4.81/4.43/4.04	5.12/4.72/4.19	5.00/4.57/4.02	4.78/4.39/3.91	
A.E.E.R/A.C.O.P	Cool/Heat	4.93/5.04	5.05/4.96	4.29/4.77	3.81/4.21	4.36/4.59	3.93/4.40	3.62/4.18	
Dimensions (HxWxD)	Indoor (mm)		285x77		295x990x263				
DIFFERSIONS (HXWXD)	Outdoor (mm)	550x675x284				695x93	30x350		
Weight	Indoor (kg)	9	9	9	9	13	13	13	
weight	Outdoor (kg)	28	30	30	51	54	54	60	
Compressor Type				Hermet	ically Sealed Swir	ng Type			
Refrigerant Type					R32				
Max Pipe Length	(m)	20	20	20	30	30	30	30	
Max Level Difference	(m)	15	15	15	20	20	20	20	
Pipe Sizes	Liquid (mm)	6.4	6.4	6.4	6.4	6.4	6.4	6.4	
ripe sizes	Gas (mm)	9.5	9.5	9.5	12.7	12.7	12.7	15.9	
Outdoor Operating	Cool (°CDB)				-10 to 46				
Range	Heat (°CWB)				-15 to 18				
Indoor Sound Level	Cool (dBA)	38/19	42/19	42/19	44/26	45/28	48/29	49/30	
(H/SL)	Heat (dBA)	39/20	40/20	42/20	43/26	45/28	48/29	49/30	
Outdoor Sound Level	Cool (dBA)	46/43	47/43	49/44	47/44	47/44	49/45	53/49	
(H/SL)	Heat (dBA)	47/44	48/44	49/45	48/45	48/45	52/45	54/49	
Outdoor EPA Sound	Cool (dBA)	58	59	61	59	59	61	65	
Power Level (H)	Heat (dBA)	59	60	61	60	60	64	66	







INDOOR UNIT		FTKM20QVMA	FTKM25QVMA	FTKM35QVMA	FTKM46QVMA	FTKM50QVMA	FTKM60QVMA	FTKM71QVMA	
OUTDOOR UNIT		RKM20QVMA	RKM25QVMA	RKM35QVMA	RKM46QVMA	RKM50QVMA	RKM60QVMA	RKM71QVMA	
Rated Capacity	Cool (kW)	2.0	2.5	3.5	4.6	5.0	6.0	7.1	
Capacity Range	Cool (kW)	0.9-2.8	0.9-3.7	0.9-4.2	0.9-5.5	1.1-6.7	1.1-7.5	2.0-8.9	
Indoor Airflow Rate (H)	Cool (I/s)	152	167	175	203	267	310	310	
Indoor Fan Speeds				5 step	s, quiet and auto	matic			
Star Rating (Hot/Avg/ Cold) ZERL (Residential)	Cool	5.5/4.5/5	5.5/4.5/5 6/5.5/5.5 5/4.5/5 4/3.5/4				4/4/4	3.5/3/3	
Front Panel Colour					White				
Power Supply			1 phase, 220-240V, 50Hz						
Power Input (Rated)	Cool (kW)	0.40	0.49	0.81	1.20	1.14	1.52	1.93	
E.E.R	Cool	5.00	5.10	4.32	3.83	4.39	3.95	3.68	
TCSPF (Residential)	Hot/Avg/Cold	7.03/6.34/6.51	7.03/6.34/6.51 7.77/7.07/7.30 6.68/6.32/6.58 5.69/5.32/5.61		6.90/6.41/6.81	5.92/5.60/5.95	5.37/4.78/4.94		
A.E.E.R	Cool	4.93	5.05	4.29	3.81	4.36	3.93	3.62	
Dimensions (HxWxD)	Indoor (mm)		285x77	70x223			295x990x263		
Dimensions (HXWXD)	Outdoor (mm)	550x675x284				695x93	30x350		
\\/a:= a+	Indoor (kg)	9	9	9	9	13	13	13	
Weight	Outdoor (kg)	28	30	30	51	54	54	60	
Compressor Type				Hermet	ically Sealed Swir	ng Type			
Refrigerant Type					R32				
Max Pipe Length	(m)	20	20	20	30	30	30	30	
Max Level Difference	(m)	15	15	15	20	20	20	20	
Pipe Sizes	Liquid (mm)	6.4	6.4	6.4	6.4	6.4	6.4	6.4	
ripe sizes	Gas (mm)	9.5	9.5	9.5	12.7	12.7	12.7	15.9	
Outdoor Operating Range	Cool (°CDB)				-10 to 46				
Indoor Sound Level (H/SL)	Cool (dBA)	38/19	40/19	42/19	44/26	45/28	48/29	49/30	
Outdoor Sound Level (H/SL)	Cool (dBA)	46/43	46/43 47/43 49/44		47/44	47/44	49/45	53/49	
Outdoor EPA Sound Power Level (H)	Cool (dBA)	58	59	61	59	59	61	65	

XL Premium - Reverse Cycle and Cooling Only

XL - Reverse Cycle









		REVERS	E CYCLE	COOLIN	IG ONLY			
INDOOR UNIT		FTXM85WVMA	FTXM95WVMA	FTKM85WVMA	FTKM95WVMA			
OUTDOOR UNIT		RXM85WVMA	RXM95WVMA	RKM85WVMA	RKM95WVMA			
0.16	Cool (kW)	8.5	9.5	8.5	9.5			
Rated Capacity	Heat (kW)	9.0	10.3	-	-			
	Cool (kW)	2.0-10.5	2.0-11.2	2.0-10.5	2.0-11.2			
Capacity Range	Heat (kW)	1.9-11.6	1.9-12.0	-	-			
	Cool (I/s)	380	410	380	410			
Indoor Airflow Rate (H)	Heat (I/s)	403	425	-	-			
Indoor Fan Speeds			5 steps, quiet a	and automatic				
Star Rating (Hot/Avg/Cold)	Cool	3.5/3/3.5	3.5/3/3	3.5/3/3.5	3.5/3/3			
ZERL (Residential)	Heat	2.5/2/2	2.5/2/1.5	-	-			
Front Panel Colour			Wh	nite				
Power Supply		1 phase, 220-240V, 50Hz						
0 1 1 (0 1 1)	Cool (kW)	2.35	2.80	2.35	2.80			
Power Input (Rated)	Heat (kW)	2.66	3.10	-	-			
E.E.R/C.O.P	Cool/Heat	3.62/3.38	3.39/3.32	3.62	3.39			
TCSPF (Residential)	Hot/Avg/Cold	5.28/4.91/5.15	5.01/4.69/4.94	5.28/4.91/5.15	5.01/4.69/4.94			
HSPF (Residential)	Hot/Avg/Cold	4.47/3.93/3.50	4.29/3.74/3.24	-	-			
A.E.E.R/A.C.O.P	Cool/Heat	3.59/3.36	3.37/3.31	3.59 / –	3.37 / –			
Discoursians (III M/ D)	Indoor (mm)	329x12	40x278	329x12	40x278			
Dimensions (HxWxD)	Outdoor (mm)	990x94	40x320	990x940x320				
Majaba	Indoor (kg)	19	19	19	19			
Weight	Outdoor (kg)	77	77	77	77			
Compressor Type			Hermetically Sea	aled Swing Type				
Refrigerant Type			R	32				
Max Pipe Length	(m)	30	30	30	30			
Max Level Difference	(m)	20	20	20	20			
Diese Ciese	Liquid (mm)	6.4	6.4	6.4	6.4			
Pipe Sizes	Gas (mm)	15.9	15.9	15.9	15.9			
Outdoor Operating Range	Cool (°CDB)		-10 t	o 46				
Outdoor Operating Range	Heat (°CWB)	-15 t	to 18	-	-			
Indoor Sound Level (H/SL)	Cool (dBA)	49/35	51/36	49/35	51/36			
indoor sound Level (H/SL)	Heat (dBA)	49/33	51/33	-	-			
Outdoor Sound Level (H/SL)	Cool (dBA)	54/51	54/51	54/51	54/51			
Outdoor Sound Level (H/SL)	Heat (dBA)	55/51	55/51	-	-			
Outdoor EPA Sound Power	Cool (dBA)	66	66	66	66			
Level (H)	Heat (dBA)	67	67	=	=			





	SENSITIVE
	CHOICE
1	NATERIAL ASTREMA COUNCE, AUSTRALIA

INDOOR UNIT		FTXV80WVMA	FTXV90WVMA	
OUTDOOR UNIT		RXV80WVMA	RXV90WVMA	
0.16 "	Cool (kW)	8.0	9.0	
Rated Capacity	Heat (kW)	9.0	10.3	
c : 0	Cool (kW)	2.0-10.5	2.0-11.2	
Capacity Range	Heat (kW)	1.9-11.6	1.9-12.0	
	Cool (I/s)	410	440	
Indoor Airflow Rate (H)	Heat (I/s)	403	425	
Indoor Fan Speeds		5 steps, quiet a	nd automatic	
Star Rating (Hot/Avg/Cold)	Cool	3.5/3/3.5	3/3/3	
ZERL (Residential)	Heat	2.5/2/1.5	2.5/2/1.5	
Front Panel Colour		Ivory V	Vhite	
Power Supply		1 phase, 220	-240V, 50Hz	
2	Cool (kW)	2.17	2.65	
Power Input (Rated)	Heat (kW)	2.75	3.15	
E.E.R/C.O.P	Cool/Heat	3.69/3.27	3.40/3.27	
TCSPF (Residential)	Hot/Avg/Cold	5.26/4.90/5.12	4.99/4.66/4.90	
HSPF (Residential)	Hot/Avg/Cold	4.29/3.79/3.40	4.10/3.61/3.15	
A.E.E.R/A.C.O.P	Cool/Heat	3.66/3.25	3.38/3.25	
0 (1.11/.0)	Indoor (mm)	329x124	0x278	
Dimensions (HxWxD)	Outdoor (mm)	990x940x320		
	Indoor (kg)	19	19	
Weight	Outdoor (kg)	77	77	
Compressor Type		Hermetically Sea	led Swing Type	
Refrigerant Type		R3	2	
Max Pipe Length	(m)	30	30	
Max Level Difference	(m)	20	20	
D: C:	Liquid (mm)	6.4	6.4	
Pipe Sizes	Gas (mm)	15.9	15.9	
Outdoor Operation Den	Cool (°CDB)	-10 to) 46	
Outdoor Operating Range	Heat (°CWB)	-15 to	18	
la da an Causa di anal (LL/CL)	Cool (dBA)	51/37	53/38	
Indoor Sound Level (H/SL)	Heat (dBA)	51/35	52/35	
O. +d C (1.1/C1.)	Cool (dBA)	54/51	54/51	
Outdoor Sound Level (H/SL)	Heat (dBA)	55/51	55/51	
Outdoor EPA Sound Power	Cool (dBA)	66	66	
Level (H)	Heat (dBA)	67	67	

Floor Standing – Reverse Cycle







INDOOR UNIT		FVXM25YVMA	FVXM35YVMA	FVXM45YVMA	FVXM50YVMA	FVXM60YVMA	FVXM71YVMA		
OUTDOOR UNIT		RXM25YFVMA	RXM35YFVMA	RXM45YFVMA	RXM50YFVMA	RXM60YFVMA	RXM71YFVMA		
0.16 "	Cool (kW)	2.5	3.5	4.5	5.0	6.0	6.7		
Rated Capacity	Heat (kW)	3.5	4.5	5.4 6.0		7.0	8.0		
C : D	Cool (kW)	1.2-3.0	1.2-3.8	1.2-5.0	1.7-5.6	2.3-6.7	2.3-6.7		
Capacity Range	Heat (kW)	1.2-5.4	1.2-5.5	1.7-6.1	1.7-8.1	2.3-8.5	2.3-9.0		
1 1 A: 0 D: (II)	Cool (I/s)	141	150	171	243	243	243		
Indoor Airflow Rate (H)	Heat (I/s)	158	171	201	250	261	261		
Indoor Fan Speeds			,	5 steps, quiet	and automatic				
Star Rating (Hot/Avg/Cold)	Cool	4.5/3.5/3.5	4.5/3.5/3.5	3.5/3/3	4.5/3.5/3.5	3.5/3/3	3/3/3		
ZERL (Residential)	Heat	3.5/3/2.5	3/2.5/2.5	3/2.5/2	3.5/3/2.5	3/2.5/2	3/2.5/2		
Front Panel Colour			,	Wh	nite				
Power Supply				1 phase, 220)-240V, 50Hz				
0 1 1 (0 1 1)	Cool (kW)	0.50	0.83	1.33	1.18	1.66	1.97		
Power Input (Rated)	Heat (kW)	0.76	1.12	1.44	1.44	1.82	2.20		
E.E.R/C.O.P	Cool/Heat	5.00/4.61	4.22/4.02	3.38/3.75	4.24/4.17	3.61/3.85	3.40/3.64		
TCSPF (Residential)	Hot/Avg/Cold	6.39/5.22/5.13	6.10/5.21/5.28	5.13/4.56/4.74	6.03/5.34/5.47	5.19/4.71/4.88	4.93/4.51/4.70		
HSPF (Residential)	Hot/Avg/Cold	5.26/4.84/4.40	4.86/4.40/4.00	4.76/4.23/3.74	5.10/4.58/4.11	4.53/4.12/3.70	4.53/4.03/3.55		
A.E.E.R/A.C.O.P	Cool/Heat	4.79/4.47	4.11/3.94	3.33/3.69	4.16/4.10	3.57/3.80	3.36/3.60		
Discoursiana (U. AAA D)	Indoor (mm)	600x750x238							
Dimensions (HxWxD)	Outdoor (mm)	595x845x300 695x930x350							
\\/-:- -+	Indoor (kg)	18	18	18	18	18	18		
Weight	Outdoor (kg)	38	38	38	54	54	54		
Compressor Type				Hermetically se	aled swing type				
Refrigerant Type				R:	32				
Max Pipe Length	(m)	20	20	20	30	30	30		
Max Level Difference	(m)	15	15	15	20	20	20		
Din a Cina	Liquid (mm)	6.4	6.4	6.4	6.4	6.4	6.4		
Pipe Sizes	Gas (mm)	9.5	9.5	9.5	12.7	12.7	12.7		
0.11 0 11 0	Cool (°CDB)			10 t	o 46				
Outdoor Operating Range	Heat (°CWB)			-15 t	o 18				
Landa an Carra del arral (LL/CL)	Cool (dBA)	38/20	39/24	44/27	51/27	52/33	52/33		
Indoor Sound Level (H/SL)	Heat (dBA)	38/19	42/19	48/29	51/29	52/34	52/34		
Outdoor Sound Level	Cool (dBA)	47/44	49/45	49/45	49/45	54/45	54/45		
(H/SL)	Heat (dBA)	48/45	49/45	51/45	51/45	55/46	55/46		
Outdoor EPA Sound	Cool (dBA)	59	61	61	61	66	66		
Power Level (H)	Heat (dBA)	60	61	63	63	67	67		

Features Checklist

TYPE	SERIES	ZENA	ALIF	RA X	СО	RA	XL PRI	MIUM	XL	FLOOR STANDING
PMM Control	ТҮРЕ	Reverse Cycle	Reverse Cycle	Cooling Only	Reverse Cycle	Cooling Only	Reverse Cycle	Cooling Only	Reverse Cycle	Reverse Cycle
Standby Power Function	DC Inverter	✓	✓	✓	✓	✓	✓	✓	✓	✓
Power-Airflow Dual Flaps	PAM Control	✓	✓	✓	✓	✓	✓	✓	✓	✓
Vertical Auto-Swing (ip and down)	Standby Power Function	✓	✓	✓	✓	✓	✓	✓	✓	✓
Horizontal Auto-Sving (right and left)	Power-Airflow Dual Flaps	✓	✓	✓	√2	√2	✓	✓	✓	
3-D Airflow Vertical Airflow Vertical Airflow Vertical Airflow Volumon Indoor Unit Quiet Operation Volumon Volumo	Vertical Auto-Swing (up and down)	✓	✓	✓	✓	✓	✓	✓	✓	✓
Vertical Airflow ✓	Horizontal Auto-Swing (right and left)	✓	✓	✓	✓	✓	✓	✓	✓	
Comfort Airflow Mode	3-D Airflow	✓	✓	✓	✓	✓	✓	✓	✓	
Indoor Unit Quiet Operation	Vertical Airflow	✓								
Outdoor Unit Quiet Operation Y	Comfort Airflow Mode	✓	✓	✓	✓	✓	✓	✓	✓	
Daikin Eye	Indoor Unit Quiet Operation	✓	✓	✓	✓	✓	✓	✓	✓	✓
Intelligent Eye	Outdoor Unit Quiet Operation	✓	✓	✓	✓	✓	✓	✓	✓	✓
2-Area Intelligent Eye Grid Eye Sensor Automatic Operation Y Y Y Y Y Y Y Y Y Y Y Y Y Y Y Y Y Y	Daikin Eye									✓
Grid Eye Sensor	Intelligent Eye	✓	√2	√2	√2	√2	✓	✓	✓	
Automatic Operation	2-Area Intelligent Eye		√1	√1	√1	√1				
Program Dry Function V	Grid Eye Sensor	✓								
Improved Program Dry Function	Automatic Operation	✓	✓	✓	✓	✓	✓	✓	✓	✓
Auto Fan Speed	Program Dry Function	✓			✓	✓				
Hot Start	Improved Program Dry Function		✓	✓			✓	✓	✓	✓
Heat Boost	Auto Fan Speed	✓	✓	✓	✓	✓	✓	✓	✓	✓
Heat Plus	Hot Start	✓	✓		✓		✓		✓	✓
Floor Warming	Heat Boost									✓
Titanium Apatite Deodorising Filter ✓	Heat Plus									✓
Enzyme Blue Deodorising Filter Air-Purifying Filter Y Y Y Y Y Y Y Y Y Y Y Y Y	Floor Warming									✓
Air-Purifying Filter ✓	Titanium Apatite Deodorising Filter	✓								
Streamer Technology ✓	Enzyme Blue Deodorising Filter		✓	✓	✓	✓	✓	✓	✓	✓
Mould Proof Operaton ✓	Air-Purifying Filter	✓	✓	✓	✓	✓	✓	✓	✓	✓
Econo Mode ✓	Streamer Technology	✓	✓	✓			✓	✓		✓
Powerful Operation ✓	Mould Proof Operaton		✓	✓			✓	✓	✓	✓
LCD Wireless Remote Control ✓<	Econo Mode	✓	✓	✓	✓	✓	✓	✓	✓	✓
Indoor Unit On/Off Switch ✓ <td>Powerful Operation</td> <td>✓</td> <td>✓</td> <td>✓</td> <td>✓</td> <td>✓</td> <td>✓</td> <td>✓</td> <td>✓</td> <td>✓</td>	Powerful Operation	✓	✓	✓	✓	✓	✓	✓	✓	✓
24-Hour On/Off Timer ✓	LCD Wireless Remote Control	✓	✓	✓	✓	✓	✓	✓	✓	✓
Weekly Timer V V V V V V V V V V V V V V V V V V	Indoor Unit On/Off Switch	✓	✓	✓	✓	✓	✓	✓	✓	✓
Night Set Mode V V V V V V V V V V V V V	24-Hour On/Off Timer	✓	✓	✓	✓	✓	✓	✓	✓	✓
Auto-Restart after Power Failure Auto-Restart after Power Failure V V V V V V V V V V V V V	Weekly Timer	✓	✓	✓	✓	✓	✓	✓	✓	✓
Self Diagnosis with Digital Display Anticorrosion Treatment of Outdoor Heat Exchanger Fin Demand Enabled Response (DRED) V V V V V V V V V V V V V	Night Set Mode	✓	✓	✓	✓	✓	✓	✓	✓	✓
Anticorrosion Treatment of Outdoor Heat Exchanger Fin Demand Enabled Response (DRED) V V V V V V V V V V V V V	Auto-Restart after Power Failure	✓	✓	✓	✓	✓	✓	✓	✓	√
Outdoor Heat Exchanger Fin Demand Enabled Response (DRED) V V V V V V V V V V V V V	Self Diagnosis with Digital Display	✓	✓	✓	✓	✓	✓	✓	✓	✓
Wireless LAN Connection \checkmark \checkmark \checkmark \checkmark \checkmark \checkmark \checkmark		✓	✓	✓	✓	✓	✓	✓	✓	√
Wireless LAN Connection \checkmark \checkmark \checkmark \checkmark \checkmark \checkmark \checkmark	Demand Enabled Response (DRED)	√3	√3	√3	√3	√3	✓	✓	✓	✓
0.5°C Step Room Temperature Control	·	✓	✓	✓	√4	√4	✓	✓	√ 5	✓
	0.5°C Step Room Temperature Control	✓	✓	✓	✓	✓	✓	✓	✓	✓

Notes:

- i. The Rated Capacity, Power Input and Running Current are determined under conditions T1 (cooling) or H1 (heating) of AS/NZS 3823.1.1
 Cooling: Indoor temp: 27°CDB/19°CWB
 Outdoor temp: 35°CDB/24°CWB
 Heating: Indoor temp: 20°CDB/15°CWB
 Outdoor temp: 7°CDB/6°CWB
- The cooling (or heating) output capacity will be reduced below the rated value as the outdoor temperature approaches the maximum (or minimum) outdoor temperature operating range limit.
- iii. Indoor and outdoor unit sound levels are determined in an anechoic chamber at a distance of 1 metre from the front of the unit. They are normally higher during actual operation due to ambient conditions.
- iv. Inverter air conditioners do not have a current surge during start up. The compressor start current of an inverter air conditioner is typically lower than specified running current.
- v. The specifications, designs and information in this brochure are subject to change without notice. Unit colours shown are as close as possible to actual unit colours. Colours depicted in this brochure may vary slightly.

¹ Only available for 2.0-4.6 kW Class

² Only available for 5.0-7.1 kW Class


³ Optional Accessory, compliant to AS/ NZS 4755.3.1:2012 (Built-in Accessory for Alira X 20-35 Class)

⁴ Optional Accessory, Remote Control PCB also required (BRP067A42 for 20-46 Class, BRP980B42 for 50-71 Class).

⁵ Optional Accessory

ZERL (Residential) refers to 'Zoned Energy Rating Label' residential star rating as outlined in the GEMS 2019 Determination Please refer to notes on page 33

Notes



© Copyright in the contents of this brochure is owned by Daikin Australia Pty Limited and no part of the document may be reproduced in any form without the express written permission of Daikin Australia Pty Limited.

ASSUMPTIONS

All representations made in Daikin marketing and promotional material are based on the assumptions that the correct equipment has been selected, appropriately sized and installed in accordance with Daikin's installation instructions and standard industry practices.

QUALITY CERTIFICATIONS

Daikin Industries Limited was the first air conditioning equipment manufacturer in Japan to receive ISO 9001 certification. All Daikin manufacturing facilities have been certified to ISO 9001 Quality Management System requirements. ISO 9001 is a certificate for quality assurance concerning 'design, development, manufacturing, installation and related service' of products manufactured at that factory.

Residential Air Conditioning

Manufacturing Div (ISO 9001) JQA-0486 May 2, 1994 (Shiga Plant)

Commercial Air Conditioning

Manufacturing Div (ISO 9001) JMI0107 December 28, 1992 (Kanaoka Factory and Rinkai Factory at Sakai Plant)

ENVIRONMENTAL CERTIFICATIONS

Daikin Industries Limited has received ISO 14001 Environmental Certification for the Daikin production facilities listed below. ISO 14001 is an international standard specifying requirement for an environmental management system, enabling an organisation to formulate policy and objectives, taking into account legislative requirements and information about significant environmental impacts. It applies to those environmental aspects within the organisation's control and over which it can be expected to have an influence.

The certification relates only to the environmental management system and does not constitute any endorsement of the products shipped from the facility by the International Organisation for

-lead Office / Tokyo Office Shiga Plant (Japan) Sakai Plant (Japan) Daikin Industries Ltd (Thailand Yodogawa Plant (Japan) Daikin Australia Pty, Ltd. Certificate number: EC02J0355 Certificate number: EC99J2044 Certificate number: JQA-E-80009 Certificate number: JQA-E-90108 Certificate number: EC99J2057 Certificate number: CEM20437

Daikin Australia Pty Limited (ISO 9001)

QEC 23256 Quality 80 900
May 12, 2006 Properties Sydney, Brisbane, Adelaic

Daikin Australia Pty Limited (ISO 45001)

OHS 20939 17 February 2021 Sydney

Daikin A Pty Lim (ISO 140

(ISO 14001) CEM 20437 October 27, 2006

Dctober 27, 2006

Stonaus 2006

ndustrial System and Chiller Products Manufacturing Div

(ISO 9001) JQA-0495 May 16, 1994 (Yodogawa Plant and Kanaoka Factory and Kishiwada Factory

Daikin Europe N.V (ISO 9001) Lloyd 928589.1 June 2, 1993

Daikin Industries (Thailand) Lt JQA-1452 September 13, 2002 (ISO 2001)



CONTACT



